Commercial Property Market Review

November 2023



Our monthly property market review is intended to provide background to recent developments in property markets as well as to give an indication of how some key issues could impact in the future.

We are not responsible or authorised to provide advice on investment decisions concerning property, only for the provision of mortgage advice. Commercial lending is available by referral to a master broker. We hope you will find this review to be of interest.

ESG credentials come to the fore in the industrial and logistics sector

November's UK Commercial Market in Minutes from Savills has highlighted the continued robustness in the industrial and logistics sector, despite a reduction in take-up during the year due to economic uncertainty.

The weaker demand has given warehouse space occupiers the opportunity to be more selective about their requirements, which has created a 'significant gap when it comes to prime and secondary rents as businesses look to prioritise ESG credentials,' according to the report. As occupiers focus more than ever on the quality of space, ESG requirements have become a key consideration for all third-party logistics providers to succeed in gaining customer contracts.

The financial benefits to firms from efficiencies derived from acquiring Grade A space, mean it's now near the top of the wish list when it comes to tenants selecting a new warehouse unit. Occupiers are also appreciating the benefits in attracting and retaining staff that a contemporary, well-specified building can provide. From a rental perspective, although supply is rising, prime unit rents are still rising, recording a 5.8% increase, versus 0.3% for secondary space. With takeup of second hand stock lagging and achieving rental levels lower than prime units, landlords and developers need to be mindful of the requirement for redevelopment or refurbishment of stock to satisfy potential occupiers' ESG requirements.

Retail recovery 'yet to begin in earnest'

The latest Royal Institution of Chartered Surveyors (RICS) market update indicates the resilience of retail transaction volumes in Q3, reaching a five-year high of £1.9bn.

Although retail volumes have experienced a more positive period, yield data from CBRE indicates 'a turnaround in the retail sector has yet to begin in earnest.' At a headline level, retail yields average 7.2% at present, versus 6.5% at the start of 2023.

Scottish commercial property investment likely to *'pick-up'* in 2024

Colliers recent Property Snapshot of the Scottish Commercial Market shows that during Q3, investment volumes slowed from £500m in Q2, to £330m. This figure is approximately 33% below the 5-year quarterly average.

In the year to the end of Q3, total investment volumes registered £1.1bn, this is a 47% reduction on the 2022 Q1-Q3 figure recorded. Year-to-date (end Q3) from a sector perspective, 32% of investment activity can be apportioned to the retail sector, followed by 26% for offices and 15% for industrial.

During the third quarter, a total of 32 deals were transacted, the average lot size of which was £10m, a reduction from an average of £13m the previous quarter. According to the report, transaction volumes have been hindered by a 'scarcity of accessible financing options,' with a recovery heavily dependent on a combination of lower debt costs and bond yields, plus a recovery in asset process.

Looking ahead, Colliers believe that investment activity is 'likely to remain subdued' during the fourth quarter, but into 2024 they're expecting 'a pick-up... when investor sentiment improves, and interest rates and inflation continues to fall.'



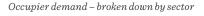
Commercial property currently for sale in the UK

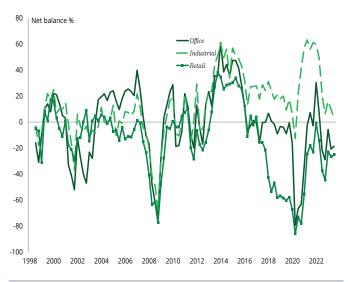
- London has the highest number of commercial properties for sale
- There are currently *1,921* commercial properties for sale in *London*, the average asking price is *£1,318,078*.
- Scotland currently has 1,185commercial properties for sale with an average asking price of £344,245.

Region	No. properties	Avg. asking price
London	1,921	£1,318,078
South East England	1,608	£704,523
East Midlands	782	£853,230
East of England	929	£603,395
North East England	883	£346,956
North West England	1,464	£406,384
South West England	1,829	£591,882
West Midlands	1,152	£519,278
Yorkshire and The Humber	1,213	£349,652
Isle of Man	26	£462,651
Scotland	1,185	£344,245
Wales	881	£457,438
Northern Ireland	4	£23,928

Source: Zoopla, data extracted 14 November 2023

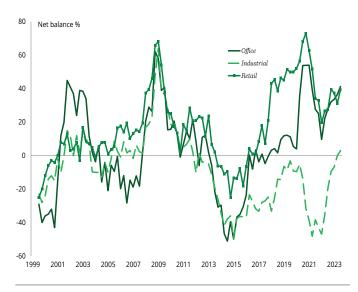
Commercial property outlook





- A headline net balance of -12% of contributors was reported for overall tenant demand over Q3, down marginally from -10% in Q2
- The negative trend continues for both the office and retail sectors, evidenced by net balance readings of -19% and -25% respectively
- A net balance of +3% of respondents noted an increase in demand for industrial space, which is the softest reading since Q2 2020.

Availability – $broken \, down \, by \, sector$



- Respondents continue to cite an increase in overall vacant space in both the office and retail sectors
- The use of incentive packages, such as rent-free periods continue to climb in offices and retail
- A flatter picture has emerged for the industrial sector.

Source: RICS, UK Commercial Property Market Survey, Q3 2023

All details are correct at the time of writing (15 November 2023)

It is important to take professional advice before making any decision relating to your personal finances. Information within this document is based on our current understanding and can be subject to change without notice and the accuracy and completeness of the information cannot be guaranteed. It does not provide individual tailored investment advice and is for guidance only. Some rules may vary in different parts of the UK.